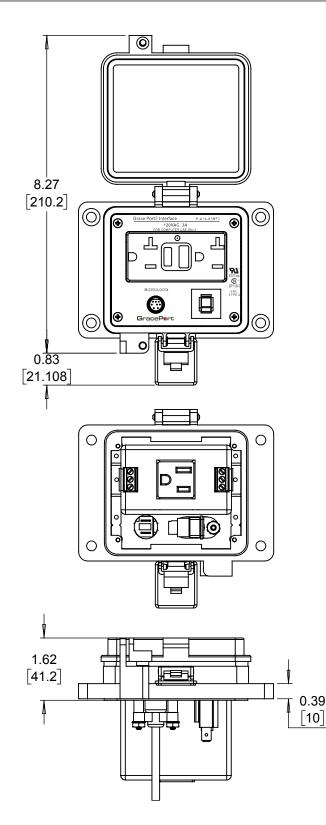
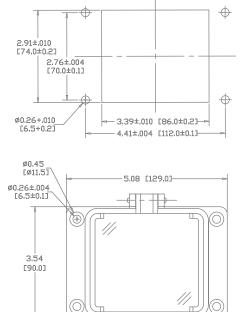
GracePert[®]

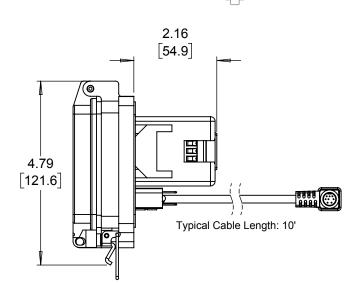
P-A14-K3RF3







0



NOTE:

1) REFER TO INSTALLATION INSTRUCTIONS TO ENSURE PROPER INSTALLATION.

2) ALWAYS FOLLOW YOUR LOCAL/FACILITY ELECTRICAL CODES AND PROCEDURES.

3) FOR DETAILED COMPONENT WIRING AND SPECIFICATIONS, REFER TO THE APPLICABLE DATA SHEETS.

4) COMPONENT LOCATIONS OUTLINED IN DRAWING ARE APPROXIMATE

5) FINISHED ASSEMBLIES MAY CARRY UL RECOGNIZED, CSA AND CE MARKINGS.

REFER TO PRODUCT FACEPLATE PDF OR STEP FILE FOR ACTUAL PRODUCT CONFORMITY AND LISTINGS OR



